

# Use Technology Tools to Connect the Class

### PATH 120: Understanding Human Disease in the 21st Century

Blended flipped classroom with weekly active learning sessions



Active Learning to Build Community

QlickerQuizzes

Group Work Contribution Questions

Feedback Fruit Peer Reviewing

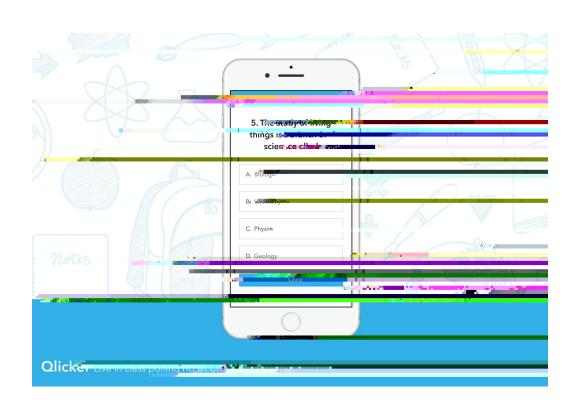
OnQClass Progress MS Teams for Teaching Team Coordination

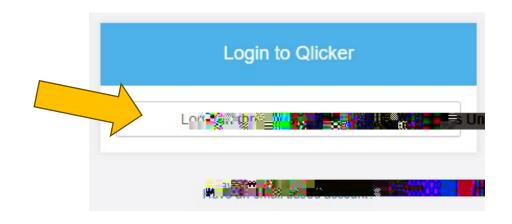
Check In an Review

## Ideas to make the start of class a meaningful transition time

- Share Queen's and Kingston community ever
- Resources to help academic and life journeys
- Recap of last classupdate or clarification
- Check in with quizzes and questions


### Qlicker A free tool for checking in and checking up












Active Learning to Build Community

QlickerQuizzes






Active Learning to Build Community

QlickerQuizzes

Group Work Contribution Questions

Feedback Fruit Peer Reviewing

OnQClass Progress MS Teams for Teaching Team Coordination






Active Learning to Build Community

QlickerQuizzes

Group Work Contribution Questions

Feedback Fruit Peer Reviewing OnQClass Progress MS Teams for Teaching Team Coordination

Check In and Review






# Address the Biggest Common Concerns

- Group Presentations
- Final Exam
- Workload and Time
- Group dynamics and grades
- New concepts and content
- Blended Flipped Classroom





## Peer Reviewing Activities enhance inclass interactions

Group Projects: Presentations and Poste

- Review other groups' work: rubric and feedback
- Reflection on the overall process, rating reviewers
- Rubric evaluation and participation marks


#### **Group Member Peer Reviews**

- Rubric comments
- Peer review grade
- Comments and reflections

### OnQCourse Overview Widget

Course Overview > Two Wes Trylay arquiz today. Tool Access Add it to your homepage:


Class Engagement, Course Access, Tool Access




## Class Progress (under Assessments)

 Snapshot of your students' progress in content, assessments, grades, and access to the course and OnQ

### Individual Class Progress:









Group Work Contribution Questions

Feedback Fruit Peer Reviewing



MS Teams for Teaching Team Coordination

Check In and Review

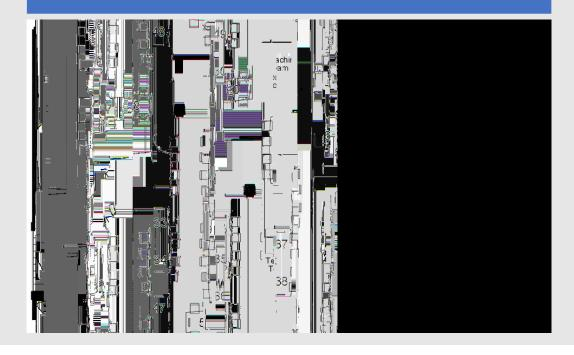
## Using Microsoft Teams for Teaching Team Management

- Teaching Assistant Schedule forclass and grading
- Teaching Assistant Guide for Roles and Responsibilities
- Standard Email Replies

#### Create feedback loops with different avenues of communication


- Follow up with students early and often:
  - Academic considerations or QSAS related issues
  - Groups who have shaky attendance
  - Selfidentified students who are having a rough time personally or in their group
  - Students asking for help or feedback in persorQinQ by survey, or by course email
- Follow up in person during class or outside class time
  - Check in during work time
  - Follow up with emails and invitations to meet in office hours

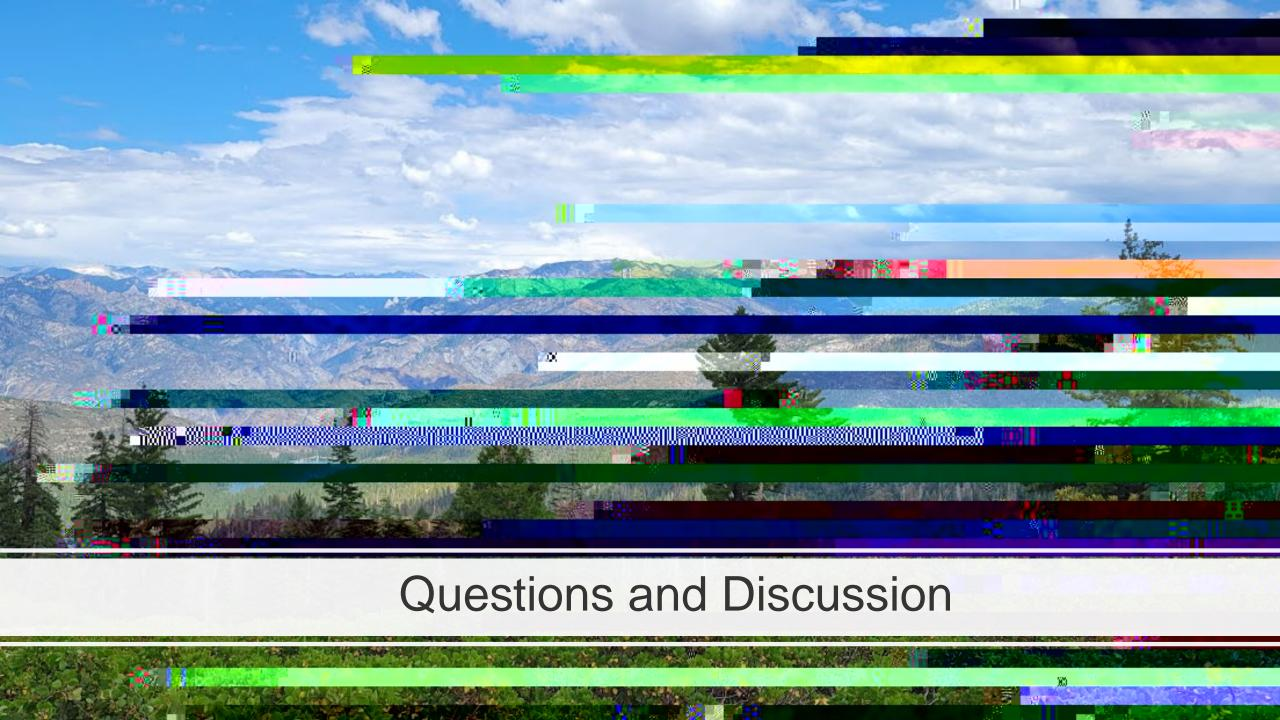
Leave time to circulate and interact with students.



Create connections with and between students in multiple ways to let them be heard.







# B.1 Helping Students be Heard: Make Large Active Learning Spaces Smaller by Leveraging Technology Tools

#### Cynthia Pruss, Pathology and Molecular Medicine

Developing a warm inviting class experience while managing the practicalities of a large class size is a chall Queen s has large active learning classrooms for groupsubents. In PATH 120: Understanding Human Disease in the 21st Century, we attempt to deliver a small class experience in a large class format. PATH 1 weekly two ur sessions primarily for assessments, where students complete group work, share class presentations, and peer review using Feedback Froitsketapp is used to poll for group dynamics and student wellness in addition to understanding of the material and a way to check in with the class. Teaching assistants work through MS Teams to collaborate on feedback on to individual follow up. By making the most of learning, we can help all our students thrive in this educational environment.